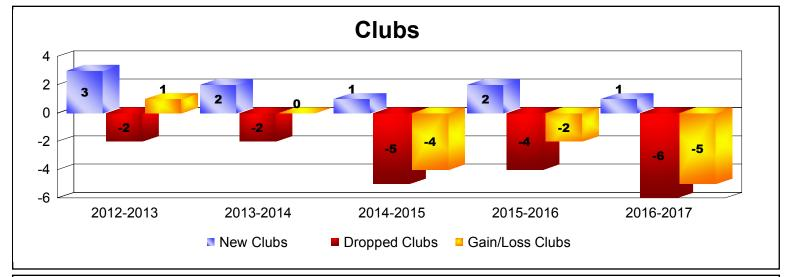
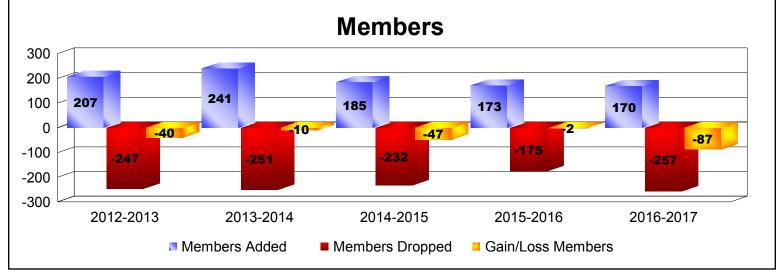
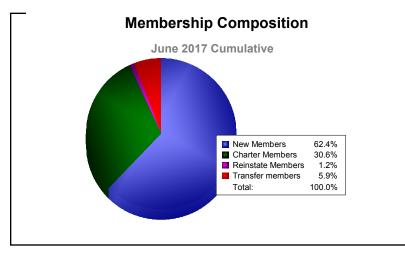
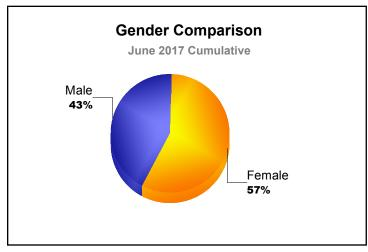
District LC 1 As of June 2017 Cumulative

Year	New Clubs	Dropped Clubs	Gain/ Loss Clubs	New Members	Charter Members	Reinstate Members	Transfer Members	Total Member Added	Total Members Dropped	Gain/ Loss Members
2012-2013	3	-2	1	128	66	4	9	207	-247	-40
2013-2014	2	-2	0	170	44	6	21	241	-251	-10
2014-2015	1	-5	-4	135	38	2	10	185	-232	-47
2015-2016	2	-4	-2	120	43	0	10	173	-175	-2
2016-2017	1	-6	-5	106	52	2	10	170	-257	-87
Average	2	-4	-2	132	49	3	12	195	-232	-37









MBR0065 Page 1 of 1 7/21/2017 12:49:05PM